NON-DESTRUCTIVE ANALYSIS OF FUSION MATERIALS SAMPLES BY MICROTOMOGRAPHY, MICRO-TOMOGRAPHY DESIGN, FABRICATION AND TEST

I. Tiseanu, N.B.Mandache, T. Craciunescu, M.Ganciu, F. Gherendi, M.Nistor, V. Zoita National Institute for Lasers, Plasma and Radiation Physics, Magurele-Bucharest

Introduction

X-ray microtomography is the only known tool that could meet the requirements of monitoring voids, micro-cracks and flaws in activated and completely assembled rigs, test modules and the Li-target back-wall.

The microtomographic systems have to fulfill rather difficult design constraints such as:

- high space resolution requirements;
- wide range of material densities and attenuation coefficients;
- capability to work out limited access angle problems.

A cone-beam X-ray microtomographic system has been constructed at the National Institute for Laser, Plasma and Radiation Physics (NILPRP), Bucharest-Magurele, Romania. Thus, we succeeded to deliver on the main goal of the current sub-task.

Experimental equipment

A general view of the microtomography system is presented in Figure 1.




Figure 1. Fully 3-D cone-beam X-ray computer tomograph

The main components are: the open type microfocus X-ray source, the 2-D X-ray detection system and the micrometric sample manipulator. The X-ray source is mounted on a manually adjustable positioning support. The X-ray detection system is supported by a manually adjustable positioning device and eventually mounted on a micrometric translation axis and eventually supported. The whole tomographic system lies on an optical table which is placed inside a lead shielding cabinet. Two Dual CPU (2x2Ghz) networked workstations are used for the data acquisition and control and for the 3-D tomographic reconstructions and visualizations. *Table 1. MICROTOMOGRAPHIC SYSTEM: Overall Performances*

	Items	Specifications
1	Microfocus X-ray source	Peak X-ray voltage(Vp): 160 kVp
		Max power: 20 W
		Feature recognition: 1 µm
		Min object-focus distance: 0.4 mm
		X-Ray cone: 170°
2	Detector elements	512x512
		1024x1024 (maximum)
3	Micrometric manipulator	
	X stage	travel 500 mm, loading capacity 30 kg
	Z stage	travel 300 mm, loading capacity 6 kg
	θ stage	accuracy 0.03°, loading capacity 20 kg
3	Magnification Factor	<2000
4	Source-Detector Distance	1000 mm typical
5	Source-Object Distance ¹⁾	> 0.5 mm typical
6	Spatial Resolution ²⁾	≅10µm
7	Density Resolution	> 0.5%
8	Digital Output ³⁾	10 bits
9	Scanning Time ⁴⁾	< 10min. (720 angle)
10	3D Reconstruction Time ⁵)	< 2min. (256x256, 256lines)
		< 5min. (512x512, 256lines)
		< 20min. (1024x1024, 512 lines)
11	Effective Area of Detector	89681 mm ² (169 mm diameter)
12	Probe Dimensions	Diameter <40 mm
		Height <500 mm
13	Projection Number	360
		720
14	Scan Method	Cone beam CT (<512lines)
		Full scan (360deg.)
		Short Scan (180deg.+1/2 fan angle)
15	Output data format	Uncompressed 16 bits integer
16	Geometry Calibration Program	Center of Rotation
		Vertical & Horizontal Alignment

¹⁾ Minimum distance from X-ray focus to the object is 0.4 mm.

²⁾ Mainly limited by stage control accuracy.

³⁾ Digital output from frame grabber NI – PCI-1409.

⁴⁾ Assuming 0.5sec./angle and stage motion.

⁵⁾ Based on Dual CPU, 2GHz PC.

The selection of optimum tomographic configuration and components is based on test measurements of miniaturized sample mock-ups carried out on existent tomographs as well as on fully 3-D Monte Carlo simulations of X-ray radiation generation and transport. This configuration allows us to reduce the beam hardening artefacts and at same time to achieve very large magnification factors (up to 2000). The designed targets for space resolution, magnification and reduction of beam hardening are optimally satisfied by a combination of the image intensifier detection system and the open type 160 kVp X-ray source. These specifications are synthetically presented in Table 1.

Results and discussions

Currently, we are caring out the final phase of the system calibration and tuning. Microradiography images of a set of representative samples proved that the space resolution and the penetration power are sufficient for most of samples relevant for fusion material studies. As an example the radiography of a micro-switch is presented in Figure 2.




Figure 2: Micro-radiography images of a micro-switch in both states (opened and closed). Parameters of the radiography: U=50 kV, $I=40 \mu A$, 0.1 mm Cu filter

Finally, the new tomography system has been successfully verified by tomographic measurements. 3-D reconstructed images demonstrate that the specified parameters of the image quality have been achieved. As an example the tomographic reconstruction of a capacitor is presented in Figure 3.



Figure 3.a: Tomographic 3-D reconstruction of a capacitor

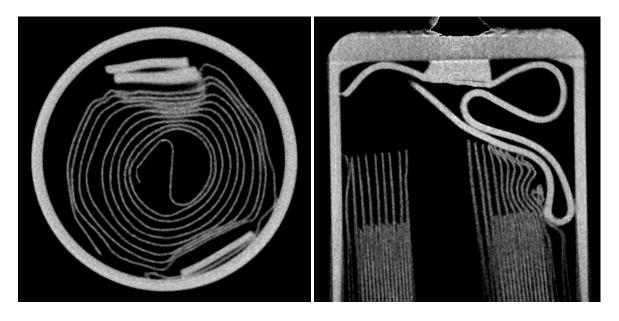


Figure 3.b: Axial section (left) and sagital section (right) through the reconstruction in Figure 3.a. One can notice the defect structure of the metallic coil.

The next activity is extensive NDT inspection of fusion materials miniaturized samples using the transmission micro-tomography system in order to establish a reference design for microtomography system for IFMIF environment conditions.

In addition to the fabrication of the microtomography system a consistent database for storing tomographic images of the miniaturized samples in different development and testing phases has also been designed and implemented. Taking into account the heterogeneity of the platforms used for data acquisition software (LabView) and for reconstruction software (mixing Fortran 90 and C++) we decided to use Microsoft Access for the database development. A VBA application was also developed in order to ensure user-friendly information retrieval of the parameters of the tomographic process: geometry and setup of the experiment, projections, reconstructed images, reconstruction parameters, storing type of information. The database is

2002 Annual Report of th

implemented to within the IFM

Conclusions

The newly de community with well as for ver extensive NDT a reference des effort will be Page 63: [1] Deleted

Carmen Negoescu

Publications in scientific journals:

Gruber O., Arslanbekov R., Atanasiu C.V., et al., "Overview of ASDEX Upgrade results", *Nuclear Fusion, 41 (2001), 1369.*

Sips A.C.C., Arslanbekov R., Atanasiu C.V., et al., "Steady state advanced scenarios at ASDEX Upgrade", Plasma Physics and Controlled Fusion, 44 (2002) B69-B83.

Vlad M., Spineanu F., Misguich J.H., Balescu R., "*Electrostatic turbulence with finite parallel correlation length and radial diffusion*", Nuclear Fusion 42 (2002), 157-164.

Spineanu F., Vlad M., "*Coherent structures in a turbulent environment*", preprint xxx.lanl.gov. physics/0102040, Physical Review E 65 (2002) 026406, 1-15.

Spineanu F., Vlad M., "Soliton modulation of the turbulence envelope and plasma rotation", xxx.lanl.gov/physics/0204050, Physical Review Letters (2002) 185001, 1-4.

Misguich J.H., Reuss J.-D., Constantinescu D., Steinbrecher G., Vlad M., Spineanu F., Weyssow B., Balescu R., "Noble Cantor sets acting as partial internal transport barriers in fusion

plasmas", Plasma Physics and Controlled Fusion 44 (2002) L29-L35.

Vlad M., Spineanu F., Misguich J.H, Balescu R., "*Reply to 'Comment on Diffusion in biased turbulence*", Physical Review E 66 (2002) 038302.

Spineanu F., Vlad M., *"Fluctuation of the ambipolarity equilibrium in magnetic perturbations"*, Physics of Plasmas, (2002), in print.

Spineanu F., Vlad M., "Self-duality of the relaxation states in fluids and plasmas", (submitted to Physical Review E,2002).

Vlad M., Spineanu F., Misguich J.H., Balescu R., "Magnetic line trapping and effective transport in stochastic magnetic fields", xxx.ladl.gov/physics/0207021, Physical Review E (2002) in print. Spineanu F., Vlad M., Reuss J.-D., "Effects of the shear fluctuations on the plasma stability and transport", Annals of the University of Craiova, Physics 6 (2002).

Vlad M., Spineanu F., Misguich J.H., "Simplified models for turbulent diffusion: a test of the decorrelation trajectory method", Annals of the University of Craiova, Physics 6 (2002).

Pometescu N. and Weyssow B. "*Parallel and poloidal fluxes in a turbulent non-ohmic plasmas: an ICRH case*" –, Physics of Plasmas, Vol.10, No.4 (2003), 1048-1059.

Pometescu N., "*About the definition of the Ponderomotive Force*", Physics AUC, 12(part I), (2002), 88.

Steinbrecher G., Weyssow B., "Generalized Randomly Amplified Linear System Driven by Gaussian Noise. Extreme Heavy Tail and Algebraic Correlation Decay in Plasma Turbulence", To appear in Phys. Rev. Letter, March 2003.

Misguich J. H., Reuss J. D., Constantinescu D., Steinbrecher G., Vlad M., Spineanu F., Weyssow B., Balescu R., "*Noble internal transport barriers and radial subdiffusion of toroidal magnetic field lines*", Annales de Physique (FR), 28, (6), (2003), 1.

Petrisor I. and Negrea M., "On the stochastic magnetic field lines diffusion", Physics AUC, - (part II), (2002), 18

Petrisor I. and Negrea M., "On the collisional particle diffusion in a sheared magnetic field", Physics AUC, 12 (part II), (2002), 1.

Constantinescu D., Reuss J-D., Misguich J. H "Study of break-up of a closed magnetic surface in tokamak", Physics AUC, 12 (part I), (2002), 78.

Stancalie V., Rachlew E., "Study of opacity effect on emission line at EXTRAP T2R RFP", Physica Scripta 66, (2002), 444.

Reimer P., Hult M., Plompen A.J.M., Johnston P.N., Qaim S.M., and Avrigeanu V., "Measurement of the $^{natPP}Mo(n,x)^{94PP}Nb$ cross section using ultra low-level γ -ray spectrometry at

"Measurement of the ^{natPP}Mo(n,x) ^{94PP}Nb cross section using ultra low-level γ -ray spectrometry at HADES", Nucl. Phys. A705, (2002), 265.

Avrigeanu M., Anagnostatos G.S., Antonov A.N. and Avrigeanu V., "Elastic Scattering as a Test of Density Distributions in 6He and 8He", Int. J. Modern Phys. E 11, (2002), 249.

Plompen A.J.M., Smith D.L., Reimer P., Qaim S.M., Semkova V., Cserpak F., Avrigeanu V. and Sudar S., "Recent neutron activation cross section measurements", J. Nucl. Sci.

Technol. Suppl. 2 (2002) 192.

Plompen A.J.M., Reimer P., Avrigeanu V. and Qaim S.M., "Vanadium cross section measurements by the activation technique and evaluations from threshold to 20 MeV", J. Nucl. Sci. Technol. Suppl. 2, (2002), 283.

Avrigeanu V., Glodariu T., Plompen A.J.M. and Weigmann H., "On consistent description of nuclear level densities", J. Nucl. Sci. Technol. Suppl. 2, (2002), 746.

Avrigeanu M., Anagnostatos G.S., Antonov A.N. and Avrigeanu V., "Density Effects on the

Elastic Scattering of ^{6PP}He and ^{8PP}He", J. Nucl. Sci. Technol. Suppl. 2, (2002), 595.

Avrigeanu M., Avrigeanu V. and Plompen A.J.M., "Preequilibrium-Emission Surface Effects in Activation Reactions", J. Nucl. Sci. Technol. Suppl. 2, (2002), 803.

Plompen A.J.M., Smith D.L., Reimer P., Qaim S.M., Semkova V., Cserpak F.,

Avrigeanu V. and Sudar S., ND2001 and J. Nucl. Sci. Technol. (in press).

Contributions to conferences and workshops:

Spineanu F., Vlad M., Misguich J.H., Balescu R., *"Soliton modulation of the turbulence envelope and spontaneous plasma spin-up"*, IAEA Technical Committee Meeting on Theory of Plasma Instabilities, Kloster Seeon, Germany, 9-12 April 2002, oral presentation.

Balescu R., Vlad M., Spineanu F., Misguich J.H., "Anomalous transport in plasmas", Proc. Workshop "Complexity: microscopic and macroscopic aspects" to celebrate the 85th. birthday of Ilya Prigogine, Fondation Les Treilles, Toutour (France) 8-14 July 2002. I. Antoniou, A. Goldbeter, R. Lefever, Editors.

Vlad M., Spineanu F., Misguich J.H., Balescu R., "*Transport in disordered media: anew statistical method*", International Conference on Theoretical Physics, Paris, UNESCO, 22-27 July 2002.

Spineanu F., Vlad M., *"Asymptotic relaxation and self-duality in fluids and plasmas"*, International Conference on Theoretical Physics, Paris, UNESCO, 22-27 July 2002.

Misguich J.H., Reuss J.-D., Constantinescu D., Steinbrecher G., Vlad M., Spineanu F., Weyssow B., Balescu R., *"Noble Cantor sets acting as partial internal transport barriers in fusion*

plasmas", International Conference on Theoretical Physics, Paris, UNESCO, 22-27 July 2002.

Vlad M., Spineanu F., "Trajectory structures and transport in stochastic fields", Research

Trends in Physics, "Anomalous transport and complexity in classical and quantum systems", La Jolla, California, 7-9 October 2002, invited talk.

Vlad M., Spineanu F., Misguich J.H., Balescu R., "Nonlinear diffusion regimes in stochastic magnetic fields", 19th IAEA Fusion Energy Conference, Lyon, 14-19 October 2002. Steinbrecher G., "Winding number and safety factor in the chaotic domain",

International Working Session of the B.F.R.Fusion Group, Craiova, September, 2002. Steinbrecher G., Weyssow B., "Continuos Time Randomly Amplified Linear Dynamical System Driven by Colored Multiplicative Noise", International Working Session of the B.F.R.Fusion Group, Craiova, September, 2002.

Sporea D. G. and Florean A., "Investigations on the Degradation of Visible Lasers Diodes under Gamma-Ray Irradiation", 22nd Symposium on Fusion Technology, Helsinki, September, 2002. Sporea D. G. and Florean A., "Gamma-Ray Radiation Induced Changes in Near-IR Operating Semiconductor Laser Diodes", Radiation Effects on Components and Systems Conference, Padova, September, 2002.

Sporea D. G. and Florean A., Oproiu C. and. Constantinescu B, "*Evaluation of Visible and Near-IR Lasers Diodes subjected to Electron and Gamma-Ray Irradiation*", International Semiconductor conference, Sinaia, October, 2002.

Sporea D. G. and Florean A. and Gherendi M., "*Heterojunction Laser Diodes Subjected to Ionizing Radiation*", Advanced Topics in Optoelectronics Micro & Nanotechnologies International Conference, Bucharest, November, 2002.

Sporea D. G. and Sporea R. A., "Integrated Software Package for Laser Diodes Characterization", Advanced Topics in Optoelectronics Micro & Nanotechnologies International Conference, Bucharest, November, 2002.

Avrigeanu M., Avrigeanu V., and Glodariu T., "*Report on EAF related tools*", in Proc. of Workshop on Activation Data – EAF 2003, Prague, June, 2002.

Plompen A.J.M., Avrigeanu V., Borcea C., Olah L. and Semkova V., "*Measurements of neutro-induced reaction cross sections for* ^{58PP}*Ni*, ^{63PP}*Cu and* ^{59PP}*Co from threshold to 20 MeV*", in Proc. of Reactor Physics Topical Meeting (PHYSOR 2002), Seoul, Korea, October, 2002, (in press).

Avrigeanu M., Avrigeanu V., and Glodariu T., "Nuclear level density effects on activation cross-section calculation", in Proc. of Fast Neutron Physics Int. Workshop, Dresden, September, 2002.

Avrigeanu V., Avrigeanu M. and Glodariu T., in *"Fast-neutron reaction analysis for fusion low-activation materials"*, Report EFF-Doc-835 at EFF/EAF Fusion Nuclear Data and Neutronics Meeting, NEA Data Bank, Paris, December, 2002.